

Purpose


How to view the Vibration Reports in Meridian a few different ways (Meridian Desktop, FIT/Meridian Explorer and FIT/Asset Map).

Procedure

Meridian Desktop software:

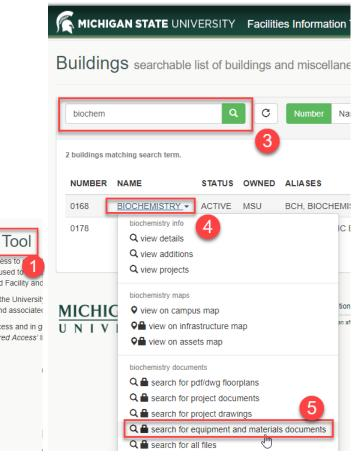
- 1. Open Meridian and navigate to the Project Archives Equipment and Materials Vault.
- 2. Open the Nav Views and select Testing and Reading (Vibration-Building-EquipDescription).
- 3. The folder structure is Building, then the FAMIS description of the equipment, then the files. The date is in the file name and also in the columns so you can tell which is the most recent.
- 4. If the Smart Number (0168-HVACSF-1A) hasn't yet been replaced with the EQ number (EQ075163), then the description is the old FAMIS description and a little more vague. As these are updated in FAMIS, they will automatically update in Meridian.
- 5. There is another Nav View that lists them by Equipment ID under the Buildings if you prefer that (**Testing and Reading (Vibration-Building-EquipmentID**).

Project Archives - Equipment and Materials - BlueCielo Meridian Enterprise 2017S1	PowerUser 1					
ault Edit View Tools Help						
🖭 💿 🗟 👂 📭 💿 🕋 🛊 + + + 1 🔃 拱 I 🔍 + 1 👔	Gearch 'F	Project Number' 🔻 💻	▶ cp12376	- @ + -		
E Testing and Reading (Vibration-Building_EquipDescription) 2 Now						
me 🔺	Equipment ID Primary	Equipment Description	Equipment Status Pri	Equipment Model		
Testing and Reading (Vibration-Building_EquipDescription)						
SECONDARY) CHILLED WATER PUMP - S1	EQ070476	(SECONDARY) CHIL	INUSE	TA1230D7PLA2L		
W10053574_ISTR_MECH_HVAC_FUMP_(SECONDART)_CHILLED_WAT	EQ070476 3	(SECONDARY) CHIL	INUSE	TA1230D7PLA20		
WINGGOTTSTITTTMEET TWACTOWN [SECONDARY]_CHILLED_WAT End (SECONDARY) CHILLED WATER PUMP 52	Egorotro	Cocoonering offic	INCOL	111230071 EA2L		
E COOLING TOWER PUMP - 1 (N)						
E COOLING TOWER PUMP - 2 (S)						
🗉 🫅 HOT WATER HEATING PUMP - 1						
E 🛅 HOT WATER HEATING PUMP - 2						
🗉 🧰 SUPPLY FAN - 1A						
B SUPPLY FAN - 1B						
E SUPPLY FAN - 2A						
B SUPPLY FAN - 3A						
E SUPPLY FAN - 3B						
B SUPPLY FAN - 4A						
E SUPPLY FAN - 4B						
CLINICAL CENTER-OFFICE/LAB						
🖓 🛅 SF - 1B						
W18053322_TSTR_MECH_HVAC_FAN_SF1B_2018-07-31.pdf	201-HVACSF-B1	SF - 1B	INUSE			
W19044059_TSTR_MECH_HVAC_FAN_SF1B_2019-05-02.pdf	.01-HVACSF-B1	SF - 1B	INUSE			
B 31 - 20						
DUFFY DAUGHERTY-SAAC DAUGHERTY-SAAC DAUGHERING						



Meridian Explorer/FIT:

- 1. Open the Facilities Information Tool.
- 2. Open the Buildings link.
- 3. Filter to the building you are looking for.
- 4. Click on the **building name**.
- 5. Select Search for equipment and materials documents.



Facilities Information Tool This application was created to allow you access to

information comes from a variety of systems used to include FAMIS, Meridian (EDMS), the (SDI) and Facility and

This application is used by staff from all over the University database of projects related to each facility and associated

Some information may require authorized access and in g assistance please refer to the 'Request Secured Access' li

6. Enter your MSU Net ID and password. Make sure your username begins with campusad\ a. example: campusad\msunetid

L CUD	1.00
SIGILI	
Jun	

https://dms.ipf.msu.edu

Username	campusad\kingkend
Password	••••••
	6 Sign in Cancel

- 7. Select the Doc SubClass: TESTING AND READING
- 8. In the Description field, type: Vibration
- 9. Click Search

This will return the list of all the vibration reports for that building. You are welcome to filter more before you search by type a year in the File Name field, or select specific Equipment from the Equipment Info Field or really using any field.

HOME Search	IE Search Display Review Equipment & Materials Info for Building							
Property-based na	Folders	Show Filters	-H-Hide Navigation					
Current Filter:	۳°			PROJECT INFO A EQUIPMENT ID	EQUIPMENT DI	. EQUIPMENT S EQUIPMENT M	EQUIPMENT D EQUIP IENT M	EQUIPMENT S [
Project Info:	Type part of the text		内	W18144603 - P 0168-HVAC2A-		HEATING VENT FANS HEATING VENT FANS	SUPPLY FAN - 2A AP -441 SUPPLY FAN - 4A DDPL16-9E	
Doc SubClass:	TESTING AND READIN	IG 🗸		W18144621 - P EQ048280	MECH	HEATING VENT FANS	SUPPLY FAN - 4B DDPL16-9E	
Equipment Info:	1	*		W18144626 - P 0168-HVAC1B-	SF MECH	HEATING VENT FANS	SUPPLY FAN - 1B	INUSE
Equip Division:	Type the exact value	¥	四	W18144627 - P 0168-HVAC1A-	SF MECH	HEATING VENT FANS	SUPPLY FAN - 1A	INUSE
Equip SubDivision:	Type the exact value	¥	2	W18144628 - P 0168-HVAC2B-	SF MECH	HEATING VENT FANS	SUPPLY FAN - 2B	INUSE
Equip Material Type:	Type the exact value	~	P	W18144629 - P 0168-HVAC3A-	3F MECH	HEATING VENT FANS	SUPPLY FAN - 3A	INUSE
Equip Description:	Type part of the text		2	W18144630 - P 0168-HVAC3B-	SF MECH	HEATING VENT FANS	SUPPLY FAN - 3B	INUSE
Equip Manufacturer:	Type the exact value	¥	2	W18144664 - P EQ071219	MECH	HEATING VENT PUMPS	HOT WATER H TA: 038B7K	(1B2L0 INUSE
Description:	vibration			W18144665 - P EQ071176	MECH	HEATING VENT PUMPS	HOT WATER H TA: 038B7K	(1B2L0 INUSE
File Name:	Type part of the text		8	W19058445 - P EQ070476	MECH	HEATING VENT PUMPS	(SECONDARY) TA 230D7F	LA2L0 INUSE
	Type part of the text	-	• 🖄	W19058446 - P EQ070477	MECH	HEATING VENT PUMPS	(SECONDARY) TA 230D7F	PLA2L0 INUSE
			₽	W19058471 - P EQ070990	MECH	HEATING VENT PUMPS	COOLING TOW	INUSE
	9			W19058472 - P EQ070991	MECH	HEATING VENT PUMPS	COOLING TOW	INUSE

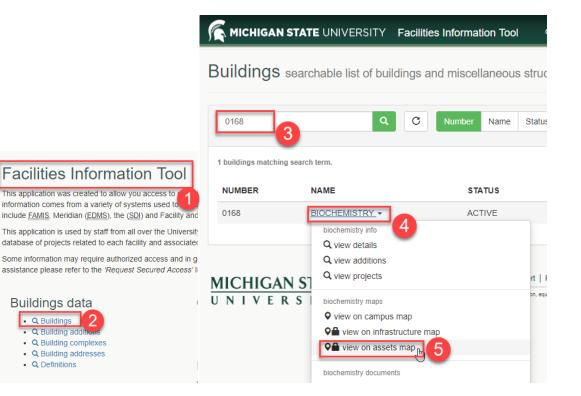
To view the files:

- The viewer only works in Internet Explorer.
- If using any other browser, Select the file, click the review tab, then view file and it will download and open in a native pdf viewer on your machine.

HOME S	Search	Display	Review
Properties Tiew		Compare	
📩 View File 🅞 Export to Excel		Compare with Master	
			ightarrow Go to Master

Asset Map:

- 1. Open the Facilities Information Tool.
- 2. Open the Buildings link.
- 3. Filter to the building you are looking for.
- 4. Click on the **building name**.
- 5. Select View on assets map.



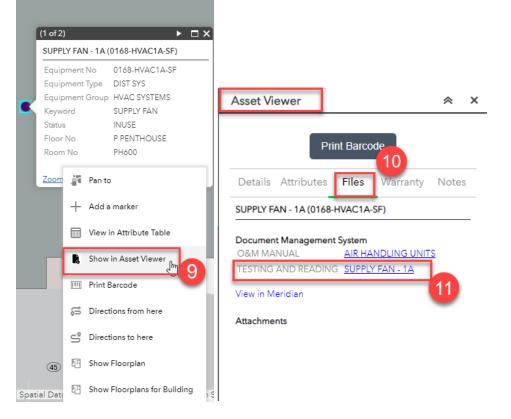
 6. Enter your MSU Net ID and password. Make sure your username begins with campusad\ a. example: campusad\msunetid

Please login to continue	38
Credential Manager	
MSU ID:	
campusad\kingkend	
Password:	
Remember my MSU ID? If you have questions, please contact IT Services NETID Support	
Logi	n

- 7. Fill in the filter information with either the Asset ID or other attributes.
- 8. You can click on the ... for more information about the asset.

MICHIGAN STATE UNIVERSITY Assets Map	ment facilities information tool	🖶 🌾 🖪 📚 🖿 🐔 🏹 🚍
Ŧ		Filter 😞 🗙
		V Mapped Assets
		Arach No contains 0168-HVAC1A-SF
		Building is
~		0168 BIOCHEMISTRY
		select a building.
		Floor No is
		- empty - select floor no.
	(1 of 2) ► □ ×	
	SUPPLY FAN - 1A (0168-HVAC1A-SF)	Room No is any of
	Equipment No 0168-HVAC1A-SF	0 selected
	Equipment Type DIST SYS Equipment Group HVAC SYSTEMS	Asset Class is any of
	Keyword SUPPLY FAN	0 selected v
	Status INUSE Floor No P PENTHOUSE	select asset class(es).
	Room No PH600	Equipment Group is any of
	Zoom to	0 selected v
		select groups
		Equipment Type is any of
		0 selected ~
		select type
		Keyword is any of
		1 selected -
		select keywards
		Status is any of
		0 selected 👻
	(45)	select status(es)
20#	Spatial Data Management Toppings Michigan State University MSU Infrastructure Pla	esri

- 9. Select Show in Asset Viewer, which will give you the FAMIS attributes
- 10. Click on Files to view the documents from Meridian and any photos that are uploaded on the map
- 11. The vibration reports will be under TESTING AND READING.



Created: August 2019 Updated: N/A FIS Support | <u>fissupport@ipf.msu.edu</u> | (517) 353-3434 | <u>FIS Support Portal</u>